

Daily Derivatives & Market Report

CONTENTS

Page No.	Particulars
2	Market Summary
3	Nifty Futures – Derivatives Snap
4	Bank Nifty Futures – Derivatives Snap
5	Activity in Nifty Options
6	What do Nifty Technical suggest
7	Derivative Analysis
8	Disclaimer

Index Trend Analysis

Pivot(Daily)	Close	S2	S1	Pivot	R1	R2	Daily	Weekly	Monthly
Nifty	12263	12180	12222	12254	12296	12328	Buy	Buy	Buy
Sensex	41643	41379	41511	41606	41738	41833	Buy	Buy	Buy
Nifty Futures	12277	12199	12238	12265	12304	12330	Buy	Buy	Buy
Bank Nifty	32339	32040	32190	32346	32496	32652	Buy	Buy	Buy
CNX IT	15866	15743	15804	15870	15931	15997	Buy	Neutral	Neutral
CNX Midcap	16877	16742	16810	16897	16965	17052	Neutral	Buy	Neutral
CNX Small Cap	5679	5649	5664	5686	5701	5723	Neutral	Sell	Neutral



Market Summary

Domestic Indices	Close	Points	% Chg
SENSEX	41642.66	-38.88	-0.09
NIFTY	12262.75	-9.05	-0.07
MIDCAP	14822.60	-13.37	-0.09
SMLCAP	13382.03	-9.00	-0.07
BSEFMC	11447.19	-54.57	-0.47
AUTO	18298.30	91.19	0.50
POWER	1892.89	-5.51	-0.29
REALTY	2221.69	-13.90	-0.62
BSE IT	15709.41	48.47	0.31
BANKEX	36833.11	-25.99	-0.07
OILGAS	14840.72	-27.44	-0.18
METAL	10090.35	-9.65	-0.10

Currency Futures	Close	Pre. Pts	% Chg
27-Dec-19 USD-INR	71.25	0.08	0.12
27-Dec-19 EUR-INR	78.94	-0.07	-0.09
27-Dec-19 GBP-INR	92.44	-0.42	-0.45
27-Dec -19 JPY-INR	65.15	0.03	0.05

Advance/ Decline	Adv	Dec	Un Ch.
NSE	824	1016	118
BSE	1118	1410	193

FII/DII Capital Mkt*	Buy	Sell	Net
FII	4674	3210	1463
DII	2422	4369	(1947)

^{*}NOTE: - FII AND DII data figure is provisional

Market Commentary

Indian equity bourses paused record closing rally on Monday, with Sensex & Nifty closing on lower note. After a weak beginning of the day, indices remained highly volatile, impacted with Assocham president Niranjan Hiranandani's statement that the economy is facing a liquidity problem and demand recession, and it requires measures to lift consumption, including reduction in goods and services tax and personal income tax and improved credit flow, to revive. Adding more worries, International Monetary Fund chief economist Gita Gopinath said that while it was anticipated that India's growth will slow down, the current numbers come as a shocker with a sharp decline in both investment and consumption.

In the second half of the trading session, losses got intensive, amid a private report stating that after taking a big hit from the falling rate of economic growth in 2019, the job market may remain muted in the New Year as well in terms of workforce expansion and salary hikes as more and more companies are expected to prefer up-skilling of existing staff rather than hiring new ones. However, key indices staged some recovery at the end to come off day's low points, with reports that India's forex reserves continued on the northward trajectory, rising to a new record of \$454.492 billion on the back of a \$1.07 billion accretion for the week ended December 13.

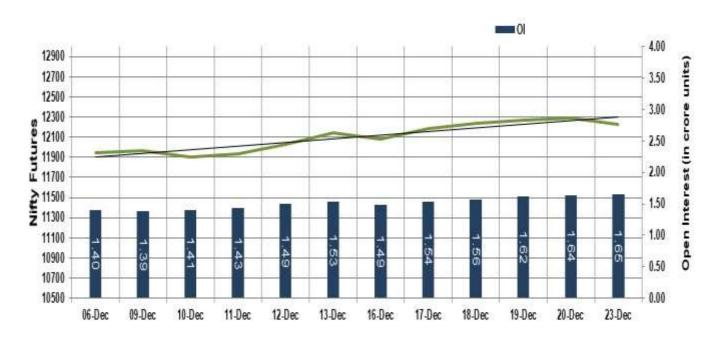
Market Turnover & FII Derivative Data

Market TO	Current	Previous	Net%
BSE CASH	1934	2039	(5)
NSE CASH	30154	41834	(28)
NSE FO	1007983	732177	38

FII Derivatives	Buy	Sell	Net
Ind. Futures	5522.50	4910.73	612
Ind. Options	176210	174436	1177
Stk. Futures	21653	21305	804
Stk. Options	3695.47	3661.89	34



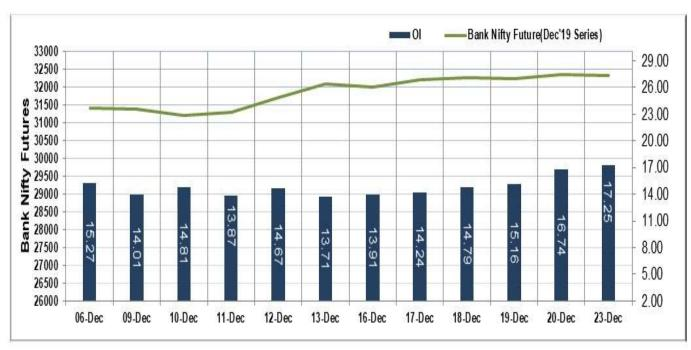
Nifty Futures

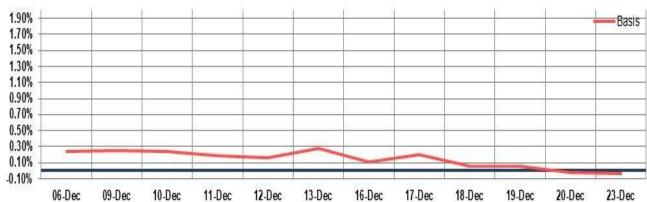






Bank Nifty Futures







Nifty Options



Note – Change in OI of Nifty Options refers to change from previous trading day Source-NSE, SIHL Derivatives Research (Institutional Equities)

- → Among Nifty calls 12,300 SP from the Dec month expiry was the most active call with an addition of 0.42 million in open interest.
- → Among Nifty puts, 12,000 SP from the Dec month expiry was the most active put with a reduction of 0.30 million open interests.
- → The maximum OI outstanding for Calls was at 12,300 SP (2.90mn) and that for Puts was at 12,000 SP (3.52mn)



Nifty Technical & Indices Levels



Nifty Cash prices have settled at 12262.75 marginally down by 0.07 percent from the previous close. On the upper side it has resistance of 12325 and 12400 levels, while lower side it has support of 12191 and 12150 levels. Intraday traders should be cautious and take position accordingly.



Disclaimer:

The Information provided by SMS or in newsletter or in any document has been prepared by Shah Investor's Home Ltd (SIHL). The Information provided by SMS or in newsletter does not constitute an offer or solicitation for the purchase or sale of any financial instrument or as an official confirmation of any transaction. The information contained herein is from publicly available data or other sources believed to be reliable, but we do not represent that it is accurate or complete and it should not be relied on as such. SIHL or any of its affiliates/ group companies shall not be in any way responsible for any loss or damage that may arise to any person from any inadvertent error in the information contained in this report or SMS. This Information provided by SMS, reports or in newsletter is provided for assistance only and is not intended to be and must not alone be taken as the basis for an investment decision. The user assumes the entire risk of any use made of this information. Each recipient of this Information provided by SMS, report or in newsletter should make such investigation as it deems necessary to arrive at an independent evaluation of an investment in the securities of companies referred to in this information provided by SMS, report or in newsletter (including the merits and risks involved), and should consult his own advisors to determine the merits and risks of such investment. The investment discussed or views expressed may not be suitable for all investors. This information is strictly confidential and is being furnished to you solely for your information.

The information should not be reproduced or redistributed or passed on directly or indirectly in any form to any other person or published, copied, in whole or in part, for any purpose. The information provided by report or SMS is not directed or intended for distribution to, or use by, any person or entity who is a citizen or resident of or located in any locality, state, country or other jurisdiction, where such distribution, publication, availability or use would be contrary to law, regulation or which would subject SIHL and affiliates/ group companies to any registration or licensing requirements within such jurisdiction. The distribution of this Information provided by SMS or in newsletter in certain jurisdictions may be restricted by law, and persons in whose possession this Information provided by SMS or in newsletter comes, should inform themselves about and observe, any such restrictions. The information given or Information provided by SMS, report or in newsletter is as of the date of the issue date of report or the date on which SMS provided and there can be no assurance that future results or events will be consistent with this information. This information is subject to change without any prior notice. SIHL reserves the right to make modifications and alterations to this statement as may be required from time to time. However, SIHL is under no obligation to update or keep the information current.

Nevertheless, SIHL is committed to providing independent and transparent recommendation to its client and would be happy to provide any information in response to specific client queries. Neither SIHL nor any of its affiliates, group companies, directors, employees, agents or representatives shall be liable for any damages whether direct, indirect, special or consequential including lost revenue or lost profits that may arise from or in connection with the use of the information. Past performance is not necessarily a guide to future performance. The disclosures of interest statements incorporated in the Information provided by SMS, report or in newsletter are provided solely to enhance the transparency and should not be treated as endorsement of the views expressed in the report. The analyst for this report certifies that all of the views expressed in this report accurately reflect his or her personal views about the subject company or companies and its or their securities, and no part of his or her compensation was, is or will be, directly or indirectly related to specific recommendations or views expressed in this report.

About Us:

Shah Investor's Home Ltd (SIHL) is an ISO 9001:2008 Certified financial Services Company established in 1994 at Ahmadabad, Gujarat. Customer satisfaction is guaranteed through our diversified product portfolio, professional management and customer first attitude. SIHL was the first broking house in Gujarat with membership in National Securities Depository Ltd (NSDL) and was the first broking name providing services in NSE F&O in Ahmedabad. Today, SIHL ranks among the top most players in Gujarat in retail stock broking area with 45 branches, 350 franchisee across India and providing service to more than 1,25,000 clients.